CONTRACT AUDIT

OKLAHOMA HORSE RACING COMMISSION AUDIT REPORT OF GAMING OPERATIONS WILL ROGERS DOWNS AND REMINGTON PARK

August 2014





Oklahoma State Auditor & Inspector Gary A. Jones, CPA, CFE OKLAHOMA HORSE RACING COMMISSION AUDIT REPORT OF GAMING OPERATIONS WILL ROGERS DOWNS AND REMINGTON PARK AUGUST 2014

This publication, issued by the Oklahoma State Auditor and Inspector's Office as authorized by 74 O.S. § 212, has not been printed, but is available on the agency's website (<u>www.sai.ok.gov</u>) and in the Oklahoma Department of Libraries Publications Clearinghouse Digital Collection, pursuant to 74 O.S. § 3105.B.



Oklahoma State Auditor & Inspector

2300 N. Lincoln Blvd. • State Capitol, Room 100 • Oklahoma City, OK 73105 • Phone: 405.521.3495 • Fax: 405.521.3426

September 17, 2014

TO THE MEMBERS OF THE OKLAHOMA HORSE RACING COMMISSION

Transmitted herewith is the Audit Report of Gaming Operations for Will Rogers Downs and Remington Park for the month of August 2014. The report is the result of our monitoring and data accumulation in accordance with the State Auditor and Inspector's contract with the Oklahoma Horse Racing Commission (OHRC) and Title 3A of the Oklahoma Statutes for Gaming.

The goal of the State Auditor and Inspector is to promote accountability and fiscal integrity in state and local government. Maintaining our independence as we provide this service to the taxpayers of Oklahoma is of utmost importance.

We wish to take this opportunity to express our appreciation for the assistance and cooperation extended to our Office during our engagement.

Sincerely,

Sany afto

GARY A. JONES, CPA, CFE OKLAHOMA STATE AUDITOR & INSPECTOR

TABLE OF CONTENTS

PAGE

STATE AUDITOR AND INSPECTOR LETTER	4
TOTAL GAMING REVENUE	5
COMPARISON OF PRIOR MONTH AND PRIOR YEAR MONTH.	6
YEAR TO DATE GAMING TOTALS	7
WILL ROGERS DOWNS REVENUE	8
REMINGTON PARK REVENUE	9
Prior Twelve Month Graph	10



Oklahoma State Auditor & Inspector

2300 N. Lincoln Blvd. • State Capitol, Room 100 • Oklahoma City, OK 73105 • Phone: 405.521.3495 • Fax: 405.521.3426

TO THE MEMBERS OF THE OKLAHOMA HORSE RACING COMMISSION

We performed an audit in accordance with the OHRC Gaming Contract and Title 3A of the Oklahoma Statutes for Gaming. The information presented in this report is derived from gaming data obtained from the gaming vendors and licensees located at Will Rogers Downs and Remington Park for the month of August 2014.

Because our procedures do not constitute an audit conducted in accordance with generally accepted auditing standards, we do not express such an opinion on the information. This report relates only to this information and does not extend to any financial statements of the racetracks or racinos.

In planning and performing these procedures, we considered the internal control structure of the gaming departments; however, our procedures were substantially less in scope than the procedures we would have applied if we had been engaged to express an opinion on the internal controls. Accordingly, we do not express an opinion on their internal control structure.

Sincerely,

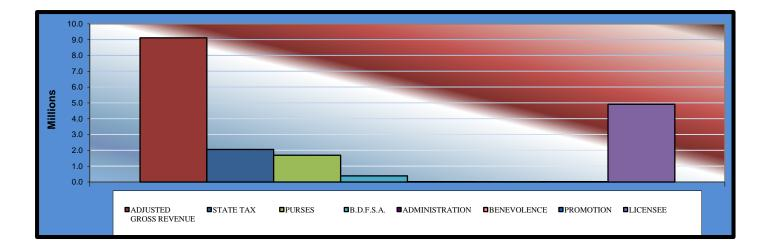
Sary aft

GARY A. JONES, CPA, CFE OKLAHOMA STATE AUDITOR & INSPECTOR

September 17, 2014

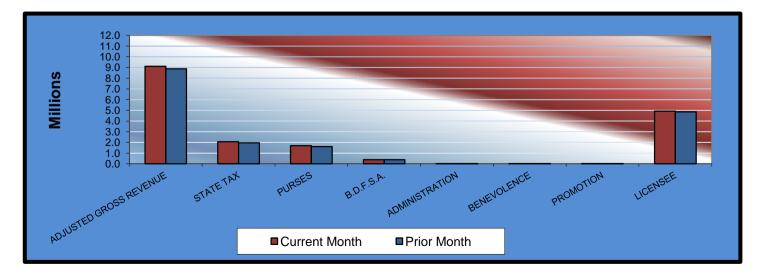
Gaming at Oklahoma Horse Racing Tracks Will Rogers Downs and Remington Park Total Gaming Revenue August 2014

Gaming Days This Month	<u>TOTAL</u> 62	WILL ROGERS DOWNS 31	REMINGTON PARK 31
Adjusted Gross Revenue	<u>\$9,114,582.41</u>	<u>\$1,449,122.65</u>	<u>\$7,665,459.76</u>
State Tax			
Higher Education Trust Fund	247,353.26	17,389.47	229,963.79
Education Reform	1,813,923.94	127,522.79	1,686,401.15
Purse Fund			
<u>Purses</u>			
Thoroughbred	847,887.02	179,554.75	668,332.27
Quarterhorse	750,361.96	164,385.47	585,976.49
Paint & Appaloosa	94,584.30	18,265.07	76,319.23
Breeding Development Fund			
Special Account			
Thoroughbred	194,143.25	21,670.40	172,472.85
Quarterhorse	187,465.29	16,717.17	170,748.12
Paint & Appaloosa	9,618.74	1,857.46	7,761.28
Administration			
Thoroughbred	10,687.49	2,063.85	8,623.64
Quarterhorse	9,618.74	1,857.46	7,761.28
Paint & Appaloosa	1,068.74	206.38	862.36
Benevolence	E 0 40 74	4 004 00	4 044 00
Thoroughbred	5,343.74	1,031.92	4,311.82
Quarterhorse	4,809.37	928.73	3,880.64
Paint & Appaloosa	534.36	103.19	431.17
Promotions Thoroughbred	10,687.49	2,063.85	8,623.64
Quarterhorse	9,618.74	1,857.46	7,761.28
Paint & Appaloosa	1,068.74	206.38	862.36
ι απι α Αρραίουσα	1,000.74	200.00	002.00
Licensee	\$4,915,807.24	\$891,440.85	\$4,024,366.39



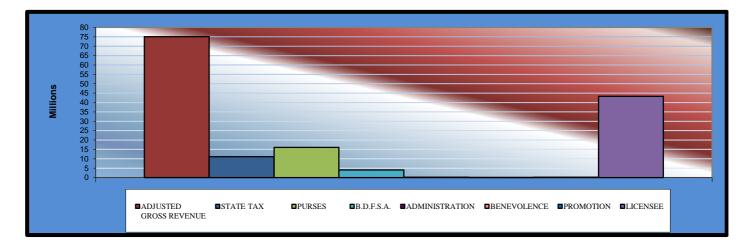
Gaming at Oklahoma Horse Racing Tracks Will Rogers Downs and Remington Park Comparison of Prior Month and Prior Year Month August 2014

Gaming Days	<u>TOTAL</u> 62	PRIOR <u>MONTH</u> 62	% <u>CHANGE</u> 0.00%	PRIOR <u>YEAR</u> 62	% <u>CHANGE</u> 0.00%
Adjusted Gross Revenue	\$9,114,582.41	\$8,878,372.30	2.66%	\$9,487,663.21	-3.93%
State Tax					
Higher Education Trust Fund	247,353.26	235,741.87	4.93%	256,978.64	-3.75%
Education Reform	1,813,923.94	1,728,773.74	4.93%	1,884,509.97	-3.75%
Purse Fund					
<u>Purses</u>					
Thoroughbred	847,887.02	813,807.18	4.19%	911,632.31	-6.99%
Quarterhorse	750,361.96	718,972.76	4.37%	791,376.37	-5.18%
Paint & Appaloosa	94,584.30	91,178.23	3.74%	99,559.75	-5.00%
Breeding Development Fund					
Special Account					
Thoroughbred	194,143.25	190,698.63	1.81%	185,212.37	4.82%
Quarterhorse	187,465.29	185,082.49	1.29%	195,783.86	-4.25%
Paint & Appaloosa	9,618.74	9,272.36	3.74%	10,124.72	-5.00%
Administration					
Thoroughbred	10,687.49	10,302.62	3.74%	11,249.69	-5.00%
Quarterhorse	9,618.74	9,272.36	3.74%	10,124.72	-5.00%
Paint & Appaloosa	1,068.74	1,030.26	3.73%	1,124.97	-5.00%
<u>Benevolence</u>					
Thoroughbred	5,343.74	5,151.32	3.74%	5,624.84	-5.00%
Quarterhorse	4,809.37	4,636.18	3.74%	5,062.36	-5.00%
Paint & Appaloosa	534.36	515.13	3.73%	562.48	-5.00%
Promotions					
Thoroughbred	10,687.49	10,302.62	3.74%	11,249.69	-5.00%
Quarterhorse	9,618.74	9,272.36	3.74%	10,124.72	-5.00%
Paint & Appaloosa	1,068.74	1,030.26	3.73%	1,124.97	-5.00%
Licensee	\$4,915,807.24	\$4,853,331.93	1.29%	\$5,096,236.78	-3.54%



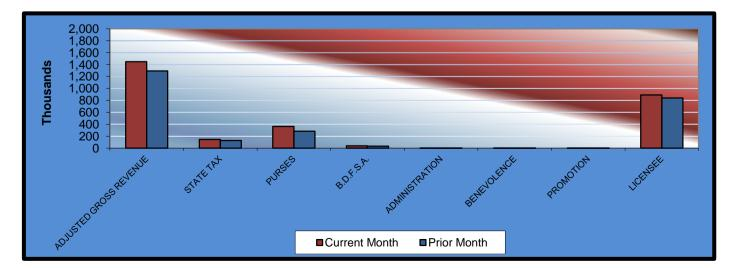
Gaming at Oklahoma Horse Racing Tracks Will Rogers Downs and Remington Park Year to Date Gaming Totals August 2014

Gaming Days This Year	<u>TOTAL</u> 486	WILL ROGERS DOWNS 243	REMINGTON PARK 243
Adjusted Gross Revenue	<u>\$75,037,970.00</u>	<u>\$11,009,777.31</u>	<u>\$64,028,192.69</u>
State Tax Higher Education Trust Fund Education Reform Purse Fund	1,332,963.10 9,775,062.80	132,117.33 968,860.40	1,200,845.77 8,806,202.40
Purse Fund <u>Purses</u> Thoroughbred Quarterhorse Paint & Appaloosa Breeding Development Fund <u>Special Account</u>	8,061,108.99 7,115,010.81 905,323.00	1,219,275.95 1,116,268.15 124,029.82	6,841,833.04 5,998,742.66 781,293.18
Thoroughbred Quarterhorse Paint & Appaloosa <u>Administration</u>	2,085,261.17 1,861,496.79 92,066.74	147,153.99 113,518.80 12,613.19	1,938,107.18 1,747,977.99 79,453.55
Thoroughbred Quarterhorse Paint & Appaloosa Benevolence	102,296.38 92,066.74 10,229.62	14,014.67 12,613.19 1,401.46	88,281.71 79,453.55 8,828.16
Thoroughbred Quarterhorse Paint & Appaloosa	51,148.24 46,033.35 5,545.98	7,007.37 6,306.56 700.73	44,140.87 39,726.79 4,845.25
Promotions Thoroughbred Quarterhorse Paint & Appaloosa	102,296.38 92,066.74 10,229.62	14,014.67 12,613.19 1,401.46	88,281.71 79,453.55 8,828.16
Licensee	\$43,297,763.55	\$7,105,866.38	\$36,191,897.17



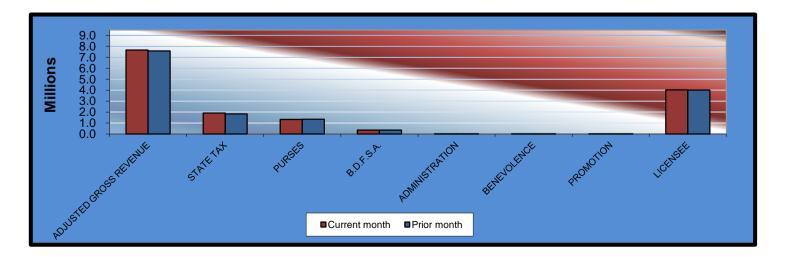
Gaming at Oklahoma Horse Racing Tracks Will Rogers Downs and Remington Park Will Rogers Downs Revenue August 2014

Will Rogers Downs	CURRENT MONTH	PRIOR MONTH	% CHANGE	August 2013	% CHANGE
Gaming Days	31	31	0.00%	31	0.00%
Adjusted Gross Revenue	1,449,122.65	\$1,292,954.91	12.08%	\$1,536,181.28	-5.67%
State Tax					
Higher Education Trust Fund	17,389.47	15,515.46	12.08%	18,434.18	-5.67%
Education Reform	127,522.79	113,780.03	12.08%	135,183.95	-5.67%
Purse Fund					
Purses					
Thoroughbred	179,554.75	140,608.85	27.70%	200,471.65	-10.43%
Quarterhorse	164,385.47	128,729.83	27.70%	183,535.27	-10.43%
Paint & Appaloosa	18,265.07	14,303.32	27.70%	20,392.81	-10.43%
Breeding Development Fund					
Special Account					
Thoroughbred	21,670.40	16,970.03	27.70%	24,194.86	-10.43%
Quarterhorse	16,717.17	13,091.17	27.70%	18,664.60	-10.43%
Paint & Appaloosa	1,857.46	1,454.57	27.70%	2,073.84	-10.43%
Administration					
Thoroughbred	2,063.85	1,616.19	27.70%	2,304.27	-10.43%
Quarterhorse	1,857.46	1,454.57	27.70%	2,073.84	-10.43%
Paint & Appaloosa	206.38	161.62	27.69%	230.43	-10.44%
<u>Benevolence</u>					
Thoroughbred	1,031.92	808.10	27.70%	1,152.14	-10.43%
Quarterhorse	928.73	727.29	27.70%	1,036.92	-10.43%
Paint & Appaloosa	103.19	80.81	27.69%	115.21	-10.43%
Promotions					
Thoroughbred	2,063.85	1,616.19	27.70%	2,304.27	-10.43%
Quarterhorse	1,857.46	1,454.57	27.70%	2,073.84	-10.43%
Paint & Appaloosa	206.38	161.62	27.69%	230.43	-10.44%
Licensee	891,440.85	\$840,420.69	6.07%	\$921,708.77	-3.28%

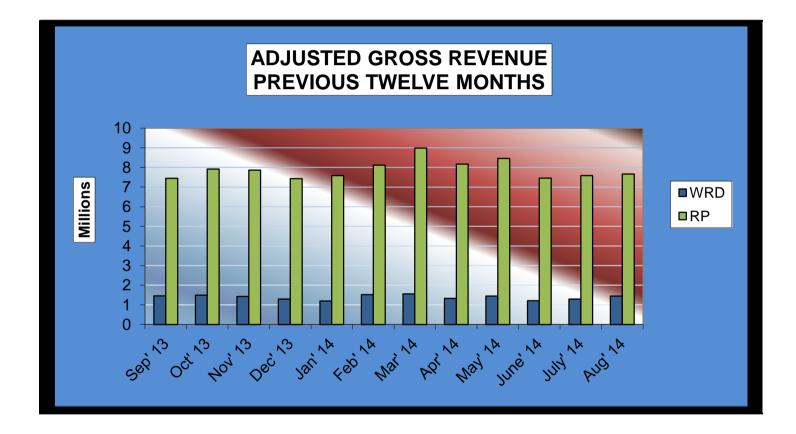


Gaming at Oklahoma Horse Racing Tracks Will Rogers Downs and Remington Park Remington Park Revenue August 2014

Remington Park	CURRENT <u>MONTH</u>	PRIOR <u>MONTH</u>	% <u>CHANGE</u>	August <u>2013</u>	% <u>CHANGE</u>
Gaming Days	31	31	0.00%	31	0.00%
Adjusted Gross Revenue	7,665,459.76	\$7,585,417.39	1.06%	\$7,951,481.93	-3.60%
State Tax					
Higher Education Trust Fund	229,963.79	220,226.41	4.42%	238,544.46	-3.60%
Education Reform	1,686,401.15	1,614,993.71	4.42%	1,749,326.02	-3.60%
Purse Fund					
<u>Purses</u> Thoroughbred	668,332.27	673,198.33	-0.72%	711,160.66	-6.02%
Quarterhorse	585,976.49	590,242.93	-0.72%	607,841.10	-3.60%
Paint & Appaloosa	76,319.23	76,874.91	-0.72%	79,166.94	-3.60%
Breeding Development Fund	70,010.20	10,014.01	0.7270	75,100.54	0.0070
Special Account					
Thoroughbred	172,472.85	173,728.60	-0.72%	161,017.51	7.11%
Quarterhorse	170,748.12	171,991.32	-0.72%	177,119.26	-3.60%
Paint & Appaloosa	7,761.28	7,817.79	-0.72%	8,050.88	-3.60%
Administration	,	,		,	
Thoroughbred	8,623.64	8,686.43	-0.72%	8,945.42	-3.60%
Quarterhorse	7,761.28	7,817.79	-0.72%	8,050.88	-3.60%
Paint & Appaloosa	862.36	868.64	-0.72%	894.54	-3.60%
Benevolence					
Thoroughbred	4,311.82	4,343.22	-0.72%	4,472.70	-3.60%
Quarterhorse	3,880.64	3,908.89	-0.72%	4,025.44	-3.60%
Paint & Appaloosa	431.17	434.32	-0.73%	447.27	-3.60%
Promotions					
Thoroughbred	8,623.64	8,686.43	-0.72%	8,945.42	-3.60%
Quarterhorse	7,761.28	7,817.79	-0.72%	8,050.88	-3.60%
Paint & Appaloosa	862.36	868.64	-0.72%	894.54	-3.60%
Licensee	\$4,024,366.39	\$4,012,911.24	0.29%	\$4,174,528.01	-3.60%



Gaming at Oklahoma Horse Racing Tracks Will Rogers Downs and Remington Park Prior Twelve Month Graph August 2014





OFFICE OF THE STATE AUDITOR & INSPECTOR 2300 N. LINCOLN BOULEVARD, ROOM 100 OKLAHOMA CITY, OK 73105-4896

WWW.SAI.OK.GOV